August Elementary	2018				
Comprehensive School Report	July				
Stockton Unified School District					
Legend ** Embargoed No Data * Data Su	ippressed				

School District State

Democ	iran	hice
		THC 2

2017-2018

Enrollment	594	
	Race/Ethnicity	
American Indian	2%	EL
African American	3%	47%
Asian	3%	
Filipino	0%	
Hispanic	82%	
Pacific Islander	0%	
White	7%	SED
Two or More	2%	92%
Not Reported	0%	

Student Learning

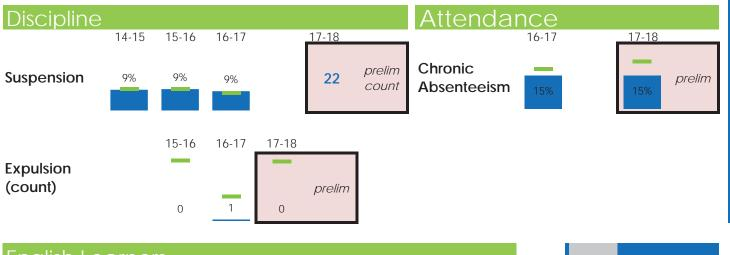
Preliminary

N, % = School



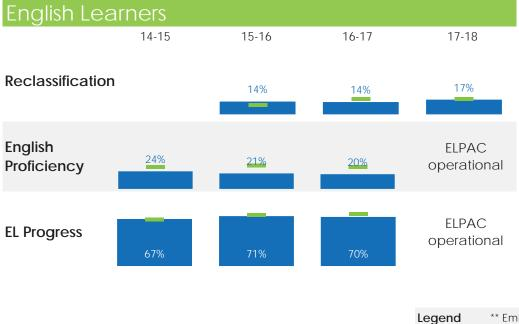


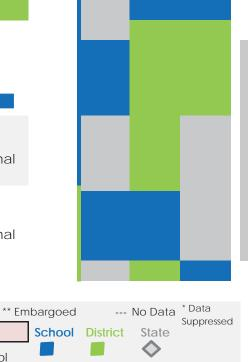
Advanced Placement						Earned Credits (Graduates)				
	Course Complete		Exams	ams Taken Exams Passed		Passed		August	Stockton USD	
		School	SUSD	School	SUSD	School	SUSD	15-16		263
	16-17		94%		84%		19%	16-17		261
	17-18		94%		85%		16%	17-18		259



Preliminary

N, % = School





August Elementary